



Simon Garcia

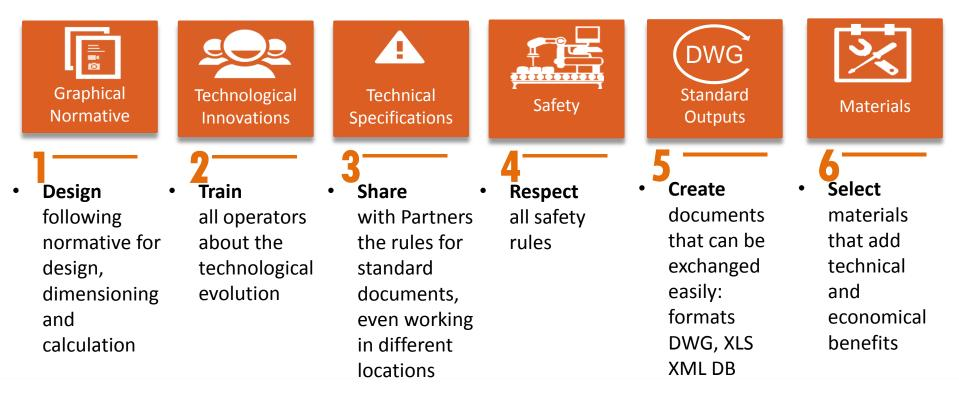
Gaetano Grasso







With 4th industrial revolution the electrical design acquired a bigger importance



1 Graj




1 Graphical Design Normative

The respect of standardized rules while designing consents the creation of coherent documents. Electrical and Pneumatic drawings must be done following IEC 3-19 and ISO 1219 normative.

The project must be developed considering the interaction and effect on other design areas:

- Mechanical design
- Pneumatic and Hydraulic design
- Electronics & Electromechanical design
- SCADA and HMI
- PLC Software design
- Management of future Maintenance
- ERP processes and connections with production floor
- Cables design
- Connection with labels and identification plates plotters
- Simulation





Cables: arteries and nerves of the machine *«Human body is like a 'machine'!»*

The 'complex system' of the organs in the human body is connected by two separate circuits, both necessary and important:







The **venous system**, the **power supply** circuit, to **transport energy** for the functioning of the organs

The **nervous system** carries **data** needed to control the **movement** or sensations

Without «links» no «unit» works.

The machine design must take into account from the beginning of the correct choice and installation of cables, ... fundamental elements for the operation.



Criteria of application

Mechanical

0

0

- Fixed installation: obstacles, bending radius
- Cut, abrasion, dragging

Mobile installation: bending, twisting, bending radius

Chemical 🗧

Enviromental


Oils (synthetic, minerals, cutting, hydraulic etc.)

Organic or inorganic chemicals



• Protections







Internal / External (UV, ozone, ammonia, underground installation)Self-extinguishing, prevent the spread of flame or fireHigh and low temperatures (ovens or cold cells)

Electrical Technical Correlations

- Nominal tension
- Current capacity
- Impedence
- Frequency / interference



- Isolation
- Section
- Dielectric
- Twisting conductors, shielding





Risks of a design without considering the connections

- Reduced spaces for the passage of cables / narrow passages
- Insufficient size of ducts
- Bending radius too small of the cable carriers,

resulting in breakage of the cables in a few days

- Obligation to cable selection, high-performance and high costs
- No suitable cables avaiable









Risks of a design without considering the connections

- Cables in contact with high temperatures
- Cables in contact with chemicals / oils
- Inevitable EMC interferences



- More installation time / labor cost
- Maintenance difficulties, times and higher cost







0







NEINDUST



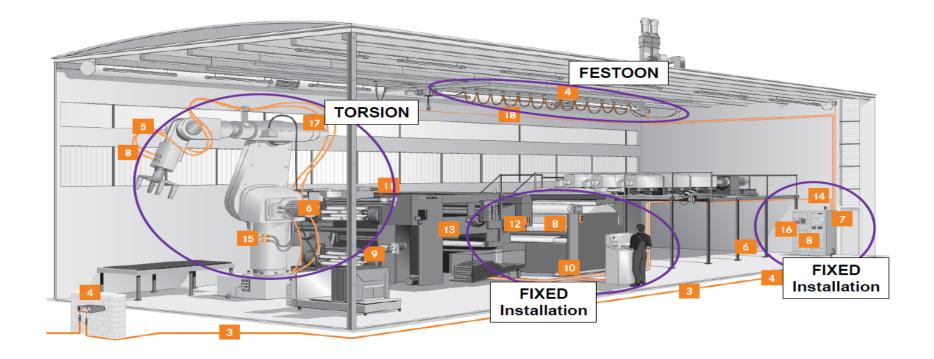




0

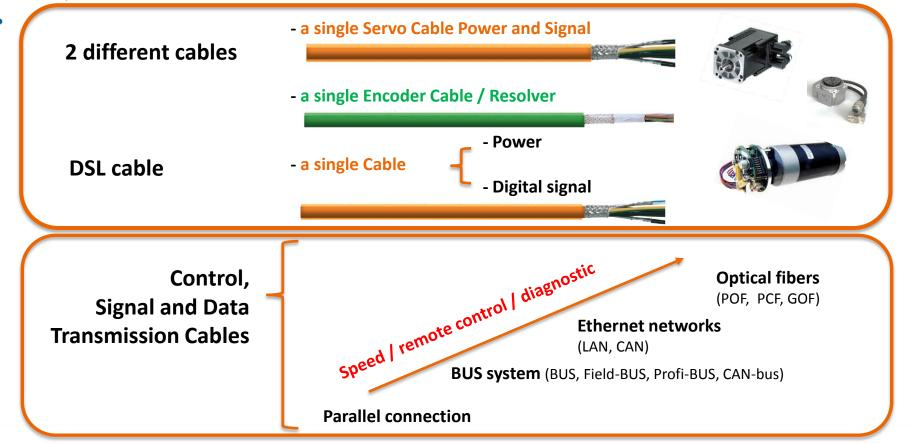


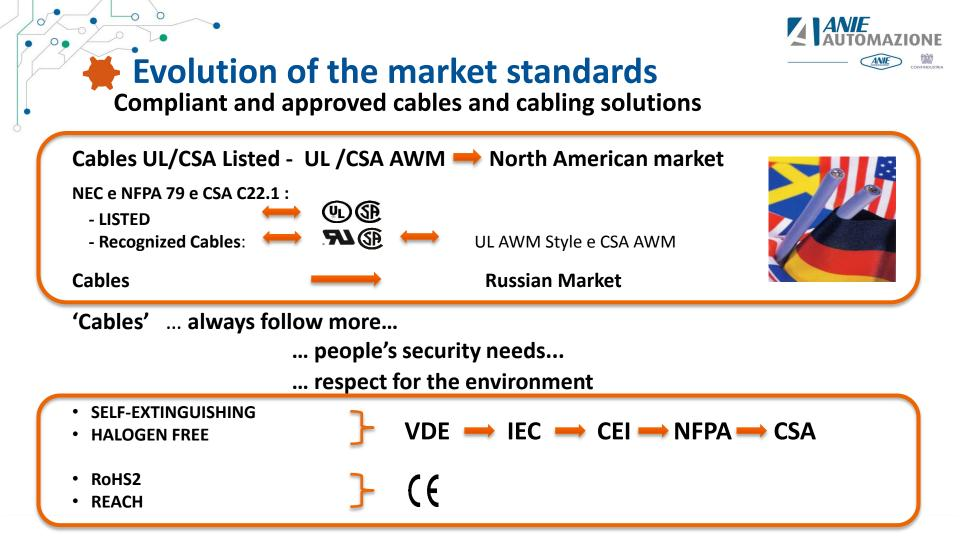
Application and intended use of cablings

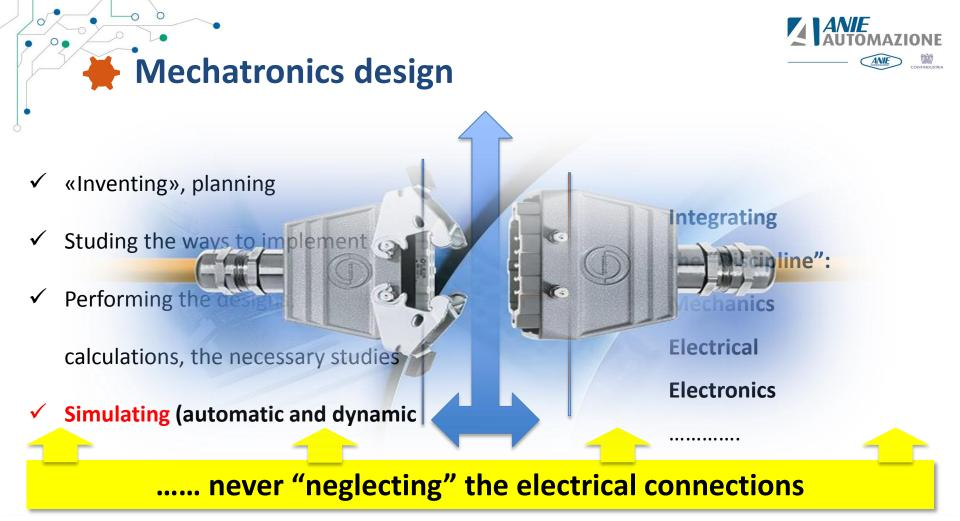


Cabling and technological evolution

0







• 2 Technological Innovation & Training

Production Managers must realize the importance of good Hardware and Software equipment in order to optimize the design time and identify any eventual lack of technical personnel training.

If the design tools are not deeply known and understood, and if the technological innovation that manufacturers apply to their products is not followed properly, the design system will become not updated and obsolete.

It is mandatory to have a critical view of the design tools to by investing in research and development and training. Doing so, it will be possible to automate procedures and configure the tools to reduce the design and documentation time limiting drastically errors.







3 Technical Specifications & Sharing

Nowadays it is common to face workload peaks and manage them cooperating with other partner companies.

Share a design tool could be a problem given that the design approach could not be the same even using the same system.

In order to get a standard project, it is required to have a well defined technical specification to grant a linear and coherent final result.

The resulting project must be homogeneous to facilitate future consultancy, revisions and maintenance.







The digitalization of complete plants in future will consent self-managed and intelligent interconnected facilities with outstanding production efficiency.

In this new Industry 4.0 environment, information will be exchanged in internal and external communication networks increasing the risks for the data integrity and secrecy.

This situation was absent when all the machines where designed, manufactured and operated locally.

Training in safety must be held to improve the electrical design and data safety experts must be now a part of the design phase to assure that confidential information is safe and properly handled.







5 Standard Outputs & Manufacturing

Specialized tools must be used to draw proper electrical schemes, assist the designer to standardize outputs and make faster error-free reports.

Electrical drawing sharing can be done with PDM and PLM Software.

A complete documentation must include:


1) **Drawings:** Functional schemes for power-supply, auxiliaries, logics, pneumatics and PLC, etc.

2) **Processing:** Cross-Reference, components ID, wires numbering, Cables management , terminal blocks, panel design, Bill of Materials, Labels and identification plates, cables list, etc.

3) **Outputs:** All the outputs must be available in exchangeable files format as DWG, XML, XLS and Database

Final documentation must be an active element in the production process.







6 Materials & Products Selection

Given the fast evolution peace of technology, a device used in a project could become obsolete in a short period of time.

An adequate selection of updated products makes it easier to maintain a plant in time.

The designer must use a Software that assist him in the components analysis, with the possibility to see updated components and cables datasheets available on the web.









Considering the previous facts, the electrical design becomes an important element in the production lifecycle allowing to maximize time and costs savings.

